
Tokens and Character Sheet

Creature Tokens

If you are using printed maps in your adventures, it can be convenient to print and cut out these Tokens to represent where Creatures are located on the map.




Player Character Tokens

These Tokens can be used to represent what Player Characters look like. If you are using printed maps in your adventures, it can be convenient to print and cut out these Tokens to represent where Player Characters are located on the map. Remember, Player Characters can look like anything, so your Players don't need to be limited to these pictures.



Energy Point Tokens


These Tokens can be used to represent the number of energy points Player Characters have.




Tokens and Character Sheet

Trait Tokens

For younger Players, it's easier to keep track of Tokens gained and lost during the game by using physical Tokens, instead of calculating Tokens by adding and subtracting numbers on the character sheet. If you'd like to use physical Tokens in your game, you can copy this page and cut out the Tokens.



Chapter 7



STARPORT

Player Name

Character Name **Experience Points** Energy ENERGY Maximum Current Trait **Points** Tokens Tokens Helpful Pet Name Smart Sneaky Tough Description Ability Name Description **Equipment**